



Joint processing of Vera C. Rubin Observatory optical and VISTA VIRCAM near infrared imaging data

Raphael Shirley
University of Southampton

Manda Banerji, Carlos González-Fernández, and Richard McMahon

VISTA (Visible and Infrared Survey Telescope

for Astronomy)

• 4-m class

• 0.339 arcsec pixels

• 1.65 deg^2 field of view

Z,Y,J,H,Ks and narrow filters

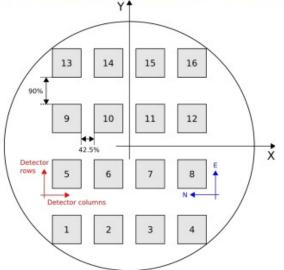
 Point spread function full width at half maximum
 ~0.51 arcsec

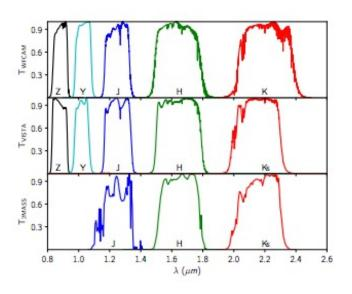


VIRCAM (VISTA InfraRed CAMera)

- JHKs key additional value filters
- Adds key near infrared coverage



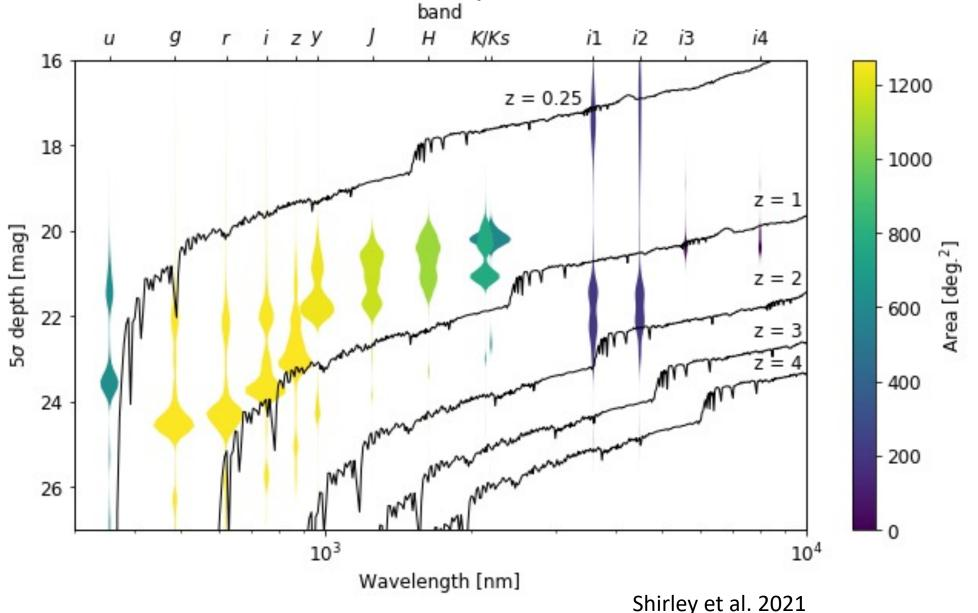




González-Fernández et al. 2015


Depth distributions on deep Herschel fields

- ugrizy depths will come down
- This is showing the deep Herschel fields
- Rubin coverage will be dominated by VHS.





Many low s/n VISTA sources are real


- Can be confident objects are not artifacts from other bands.
- Multiple low S/N measurements still have constraining power.




VHS *J* S/N>3 (111 sources)





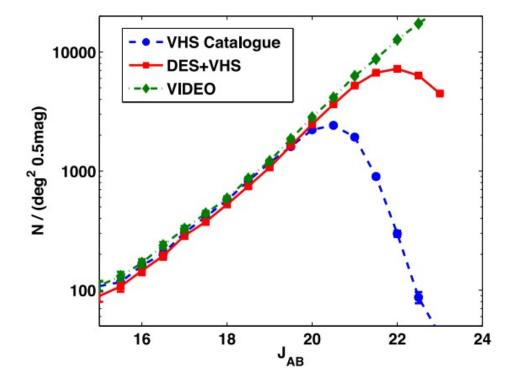


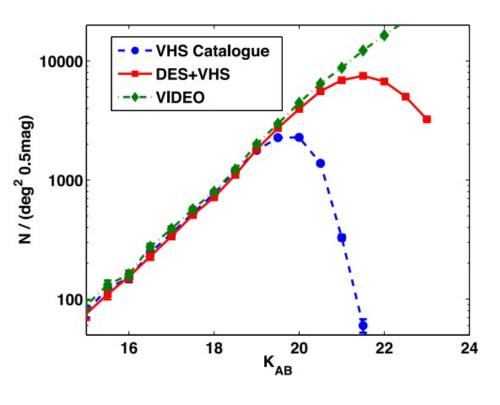


Banerji et al. 2015

Harnessing optical depth to drive low s/n numbers

- Confirming method can increase 'effective depth'.
- Still interesting objects in the VISTA data.

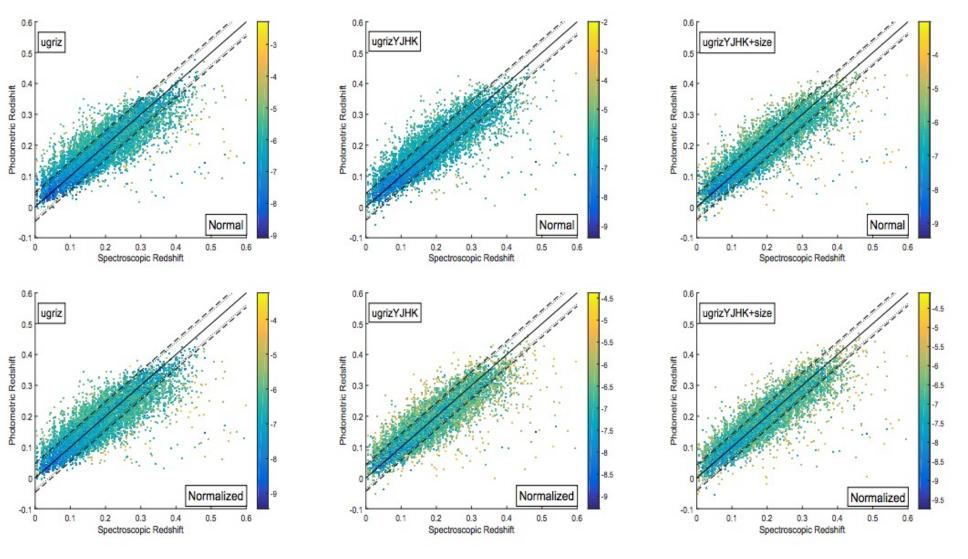




Banerji et al. 2015

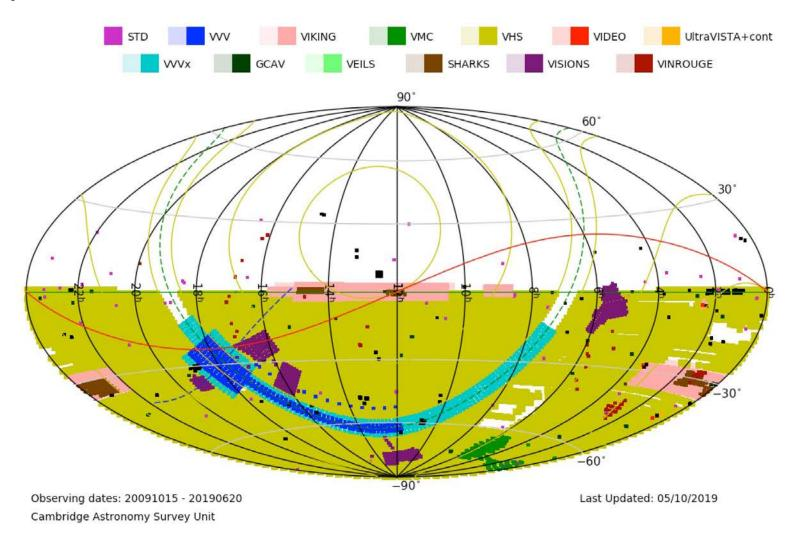
JHKs contribute to photo-z accuracy

- Impact of JHKs on photo-z
- Investigating how constraining power depends on depth



VISTA surveys

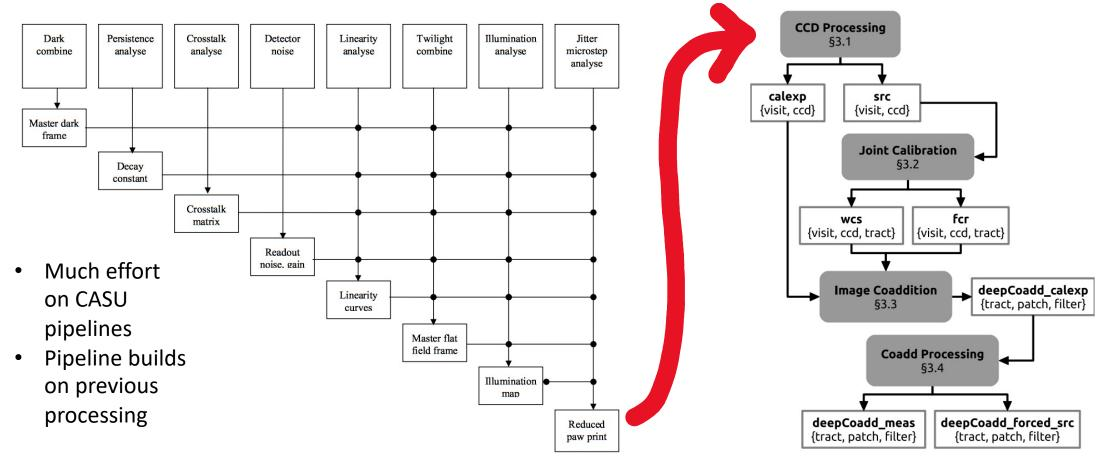
- Most of southern sky covered by VHS.
- Only JHKs coverage from VISTA for early Rubin years on some areas.



VISTA survey details

First cycle VISTA surveys						
Acronym	Short Title	PI	Area (deg ²)	Filters and Depth Measure (mag (10σ, AB))	Depth (mag)	Total number of hrs executed (Nov. 2019)
Ultra- VISTA	An Ultra Deep Survey with VISTA	J. Dunlop	0.73 (ultra- deep)	5σ, AB	Y=26.7 J=26.6 H=26.1 K _s =25.6 NB=26.0	1832
VIKING	The VISTA Kilo-degree Infrared Galaxy Survey	A. Edge, W.Sutherland	1500	5σ, AB	Z=23.1 Y=22.3 J=22.1 H=21.5 K _s =21.2	2424
VMC	The VISTA near-infrared survey of the Magellanic System	M.R. Cioni	184	10σ, Vega	Y=21.9 J=21.4 Ks=20.3	2047
VVV	Vista Variables in the Via Lactea	D. Minniti	520	5σ, Vega	Z=21.9 Y=21.2 J=20.2 H=18.2 K _s =18.1	2205
VHS	The VISTA Hemisphere Survey	R. McMahon	20 000	5σ, AB	Y=21.2 J=21.2 H=20.6 Ks=20.0	4623
VIDEO	VISTA Deep Extragalactic Observations Survey	M. Jarvis	12	5σ, ΑΒ	Z=25.7 Y=24.6 J=24.5 H=24.0 K _s =23.5	2073

CASU pipeline with LSST science pipelines

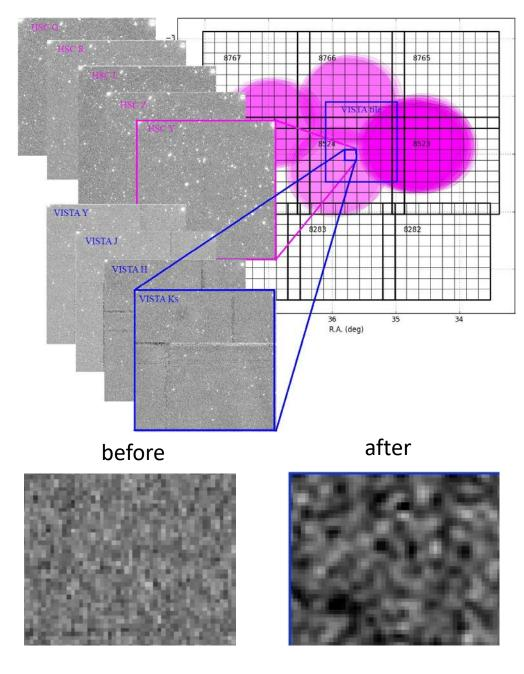


Irwin 1985 ++

Bosch et al. 2018

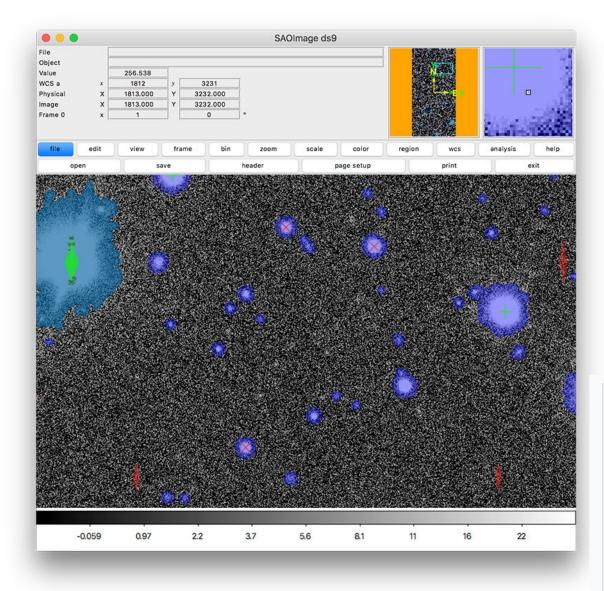
Warping and coadding

- Pixel matched imaging.
- One-one pixel matching between native Rubin/HSC and oversampled VISTA.
- Error propagation accounted for in final catalogues.
- Current HSC sky map:
 - Tracts approx. 1.7deg wide
 - Tract is broken into 9×9 patches
 - Pstches 4200 pixels on a side
 - Overlap of 1 arcmin between the two adjacent tracts. Patches overlap by 200 pixels (~34 arcsec)
 - HSC pixel = 0.168 arcsec
- LSST sky map to be defined



Photometry

- Detected in any band measured in every band
- Measurement and forced catalogues
- Deblended pixels and fluxes
- Aperture, Convolved aperture, Cmodel, Kron fluxes.



DETECTED_NEGATIVE: cyan

CROSSTALK: None
INTRP: green
DETECTED: blue
UNMASKEDNAN: None
NO_DATA: orange


BAD: red

EDGE: yellow SUSPECT: yellow

NOT_DEBLENDED: None

CR: magenta SAT: green

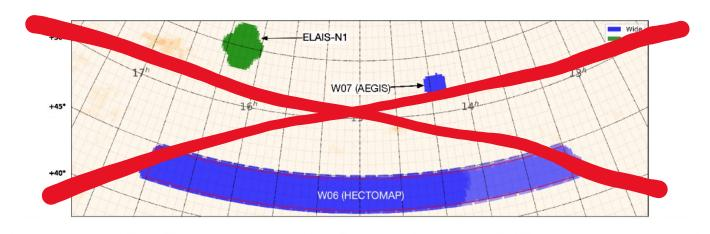
SCARLET (Melchior et al., 2018)

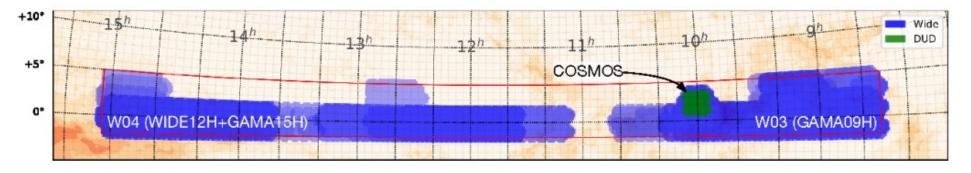


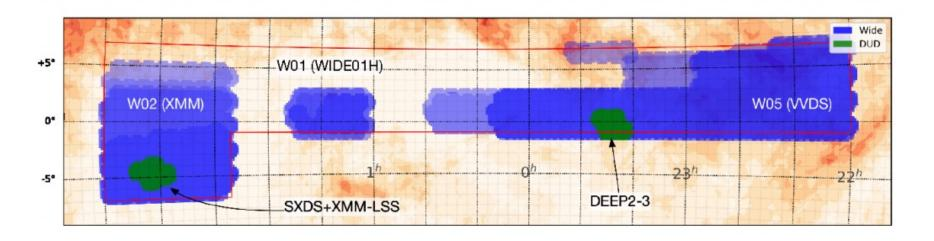
- JHKs adds colour information.
- Working on metrics to understand impact of extra VISTA bands.
- Sub population of objects where VISTA particularly helpful.

HSC overlap

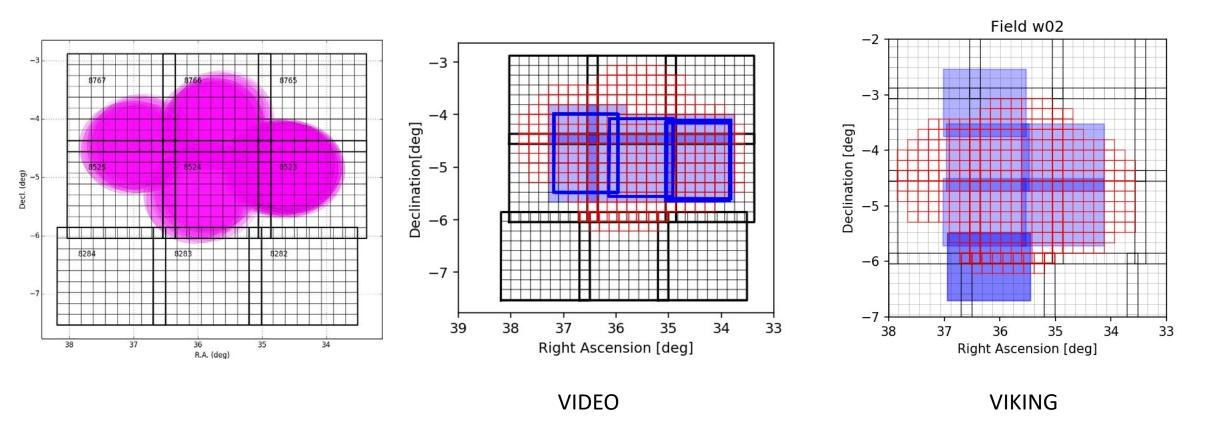
~800 square degrees processing area ~300 tracts, each 9*9=81 patches.







HSC DUD SXDS VHS/VIKING/VIDEO test field



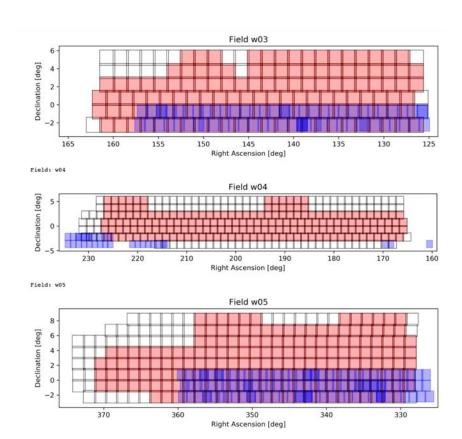
Pink: HSC r pointings, red: HSC patches, blue: VHS tile pointings

Full overlap with HSC PDR2

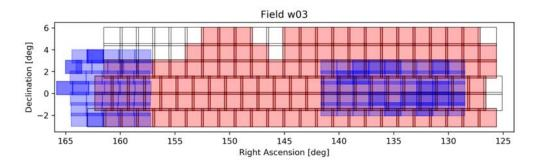
Field w01 Declination [deg] 20 18 Right Ascension [deg] Field w02 -6 40.0 37.5 35.0 32.5 30.0 27.5 Right Ascension [deg]

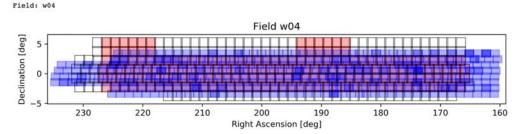
20/07/2021

VHS



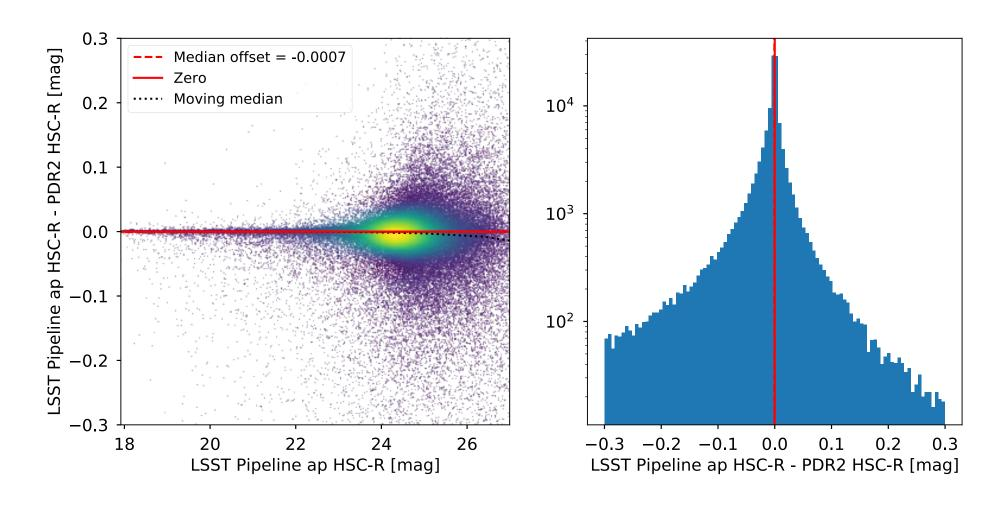
VIKING



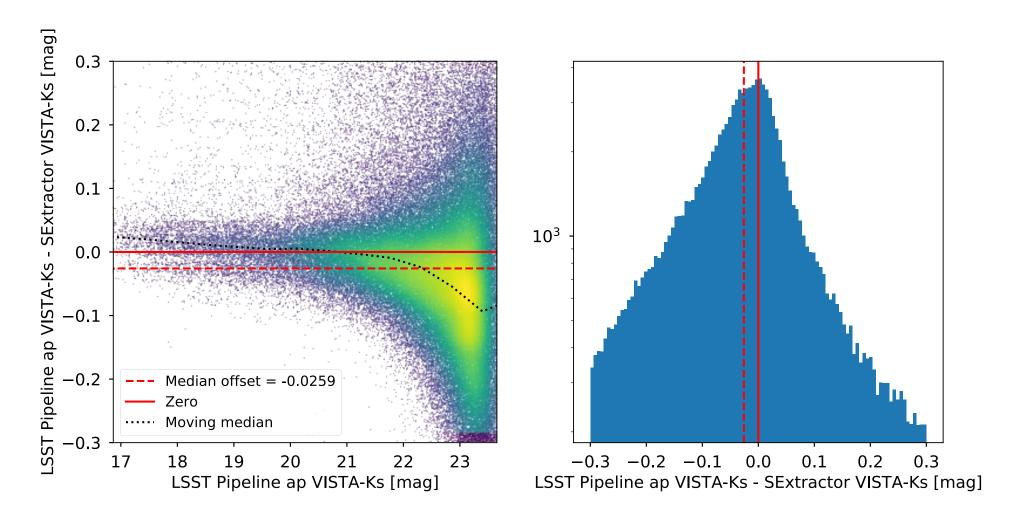


Red: HSC tracts, blue: VHS tile pointings

Quality control

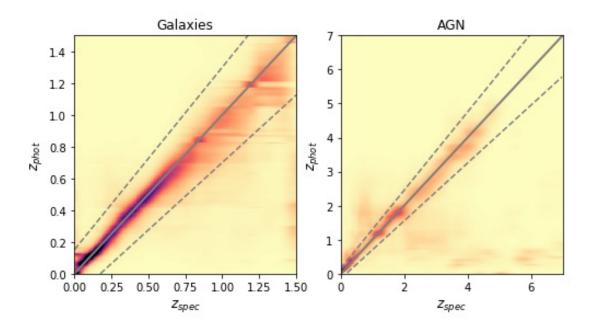


Quality control

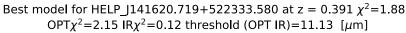


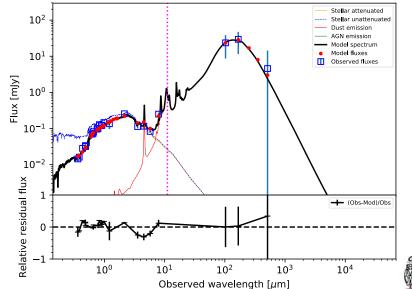
Scientific tests

- Photo-z
- SEDs
- PhD projects
- Community involvement




Dunken et al. 2018



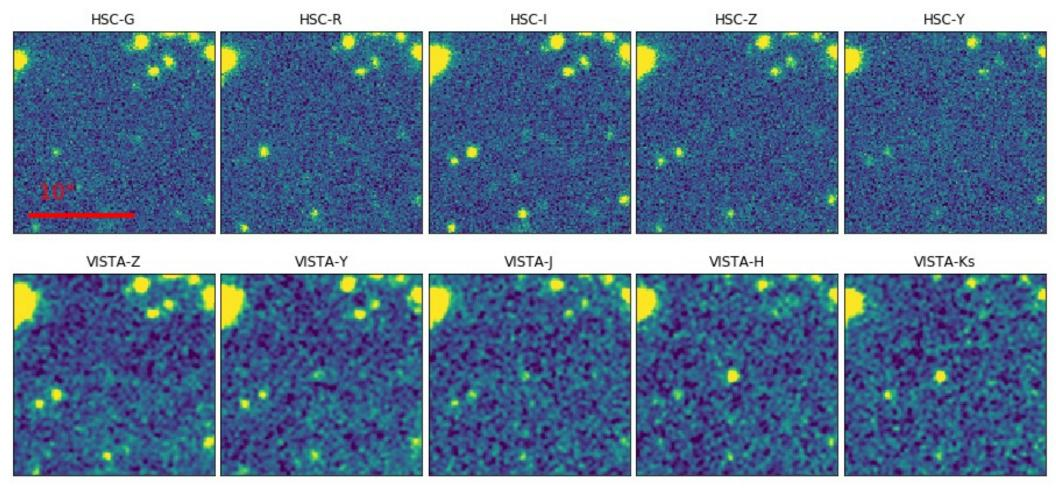


Małek et al. 2018, Riccio et al. (in proc)

Example 1, Cluster z~1.8

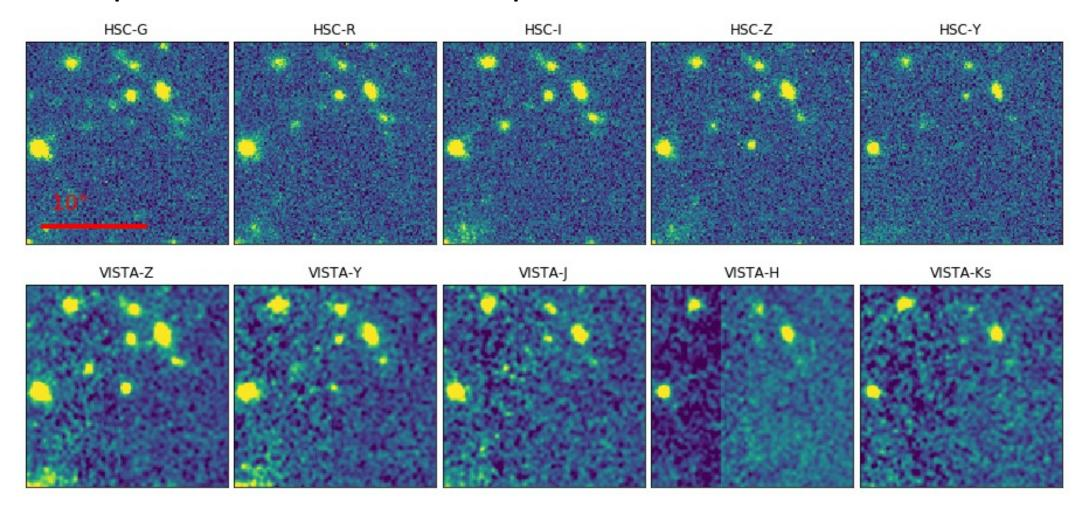


Example 2, Extremely red object, z~2.5

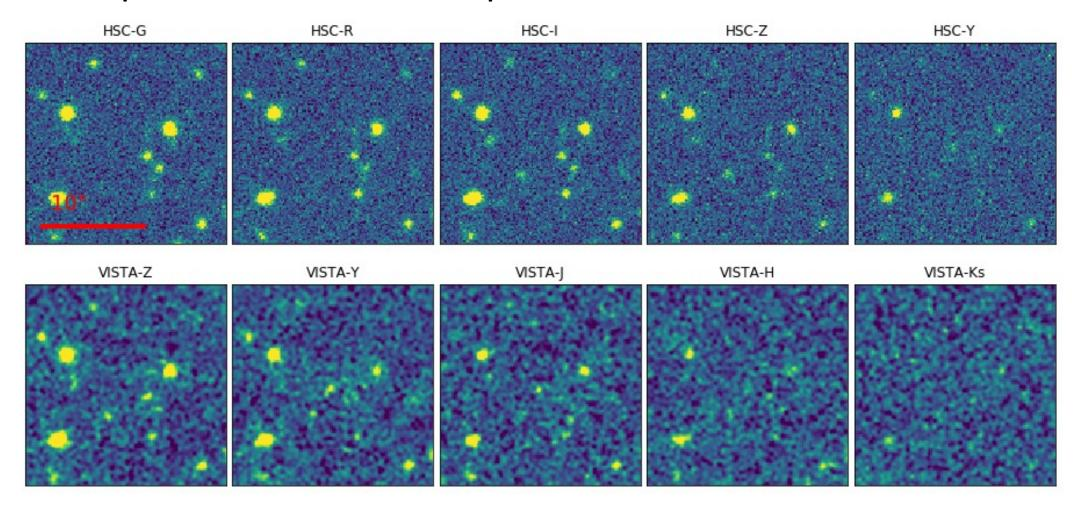


Candidate passive galaxies and/or very dusty star-forming galaxies/AGN from Castro-Rodriguez et al. (2018)

Example 3, redshift 6 quasar



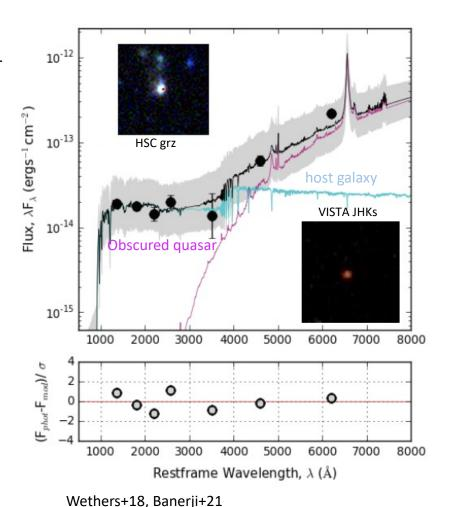
Example 4, LBG 6.5< photoz < 7.5



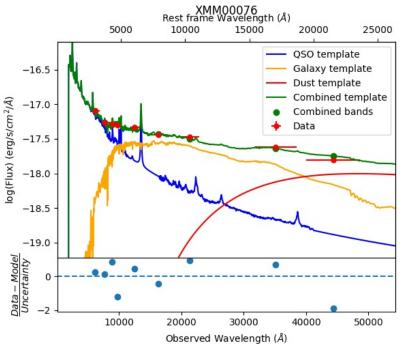
Bowler et al. (2014, 2016)

AGN Host Galaxies, 2 examples

- Obscurred quasar at z=2.5
- HSC shows extended emission from star forming host
- ALMA imaging reveals host is major merger







Marshall+ in prep

- Blue unobscured
 AGN at z=1.1
- dominating HSC
- Dominating SED at red end

Conclusions

- Aperture matched photometry from Rubin ugrizy and VISTA ZYJHKs.
- XMM-SXDS HSC prototype produced and testing started.
- Full VIDEO, VHS, VIKING HSC Wide overlap imminent.
- Essentially all of Wide Fast Deep LSST survey covered by VHS.
- Everything in place for first datasets at start of operations. Continuous development alongside commissioning.
- All code is public.

0/07/2021 25